

1 DAY PASS

PASS

PROCE

Adult **1,200**yen Child

600yen



Adult 2,000 yen 1,000yen Child



Adult 2,500 yen Child **1,250**yen

Conditions of Use

The Izukyu-Line 1 DAY PASS, 2 DAY PASS, and 3DAY PASS is special rail pass for international visitors using the Izukyu-Line. (Ito Sta. - Izukyu-Shimoda Sta.)

Period of Validity | Izukyu-Line1DAY PASS:1 day

Izukyu-Line2DAY PASS:2 consecutive days Izukyu-Line 3 DAY PASS:3 consecutive days

●Usage Non-reserved seats on local trains

(including rapid trains) on the Izukyu-Line

Only available for purchase upon Purchasing presentation of a non-Japanese passport

Refunds Generally not allowed

Issuing Stations Ito Sta. (7:00 a.m. - 6:00 p.m.) Izu-Kogen Sta., Izukyu-Shimoda Sta.

(6:00 a.m. - 7:00 p.m.)

Izu-Atagawa Sta., Izu-Inatori Sta., Kawazu Sta.

(9:00 a.m. - 5:30 p.m.)

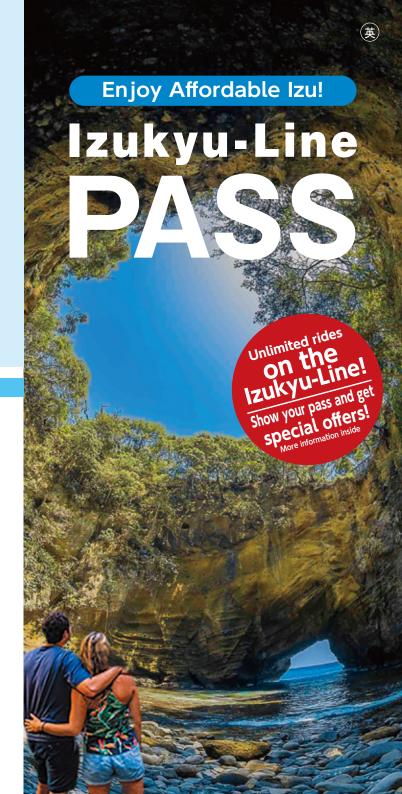
Other You may be asked to provide your passport

after purchase. Passes cannot be purchased at the arrival station or onboard trains. Please buy your pass in advance.

•For more information Izukyu Global Website

https://www.izukyu.co.jp/global site/









Tokaikan 2



3 Mt. Komuro Lift



Mt. Omuro Lift 4



5 Izu Shaboten Zoo





New York Lamp Museum & Flower Garden



Izu Teddy Bear Museum 8 **Atagawa Tropical &**



9 Alligator Garden







Uehara Museum of Art 12







Izu Cruise 14





You can receive special offers at facilities where this sticker is displayed.



Must-see spots in Izu




A Jogasaki Coast / Kadowaki Suspension Bridge

- 1 Jogasaki-Kaigan Sta. (Izukyu-Line)
- 2 25 minute walk from Jogasaki-Kaigan Sta.



B Izukyu Rental Bicycle Izu Potter

- 1 Izu-Kogen Sta. / Izukyu-Shimoda Sta. (Izukyu-Line)
- 3 Open everyday *unavailable on rainy days 4 9:00 -16:30(Izu-Kogen) / 9:30 -16:00(Shimoda)
- **5** 1 day: 2,200 yen, 2 hours: 1,100 yen (with tax)



4 Open hours 5 Fees






D Kawazu Nanadaru Waterfalls

- 1 Kawazu Sta. (Izukyu-Line)
- 2 25 minute bus ride from Kawazu Sta. bound for Shuzenji and 10 minute walk from Kawazu Nanadaru Bus Stop



for Shirahama Approx. a 15 minute bus ride. Short walk from Respo Shirahama bus stop.





bound for Toji Approx. 20 minute bus ride. Short

walk from Ryugukutsu (Ryugu Sea Cave) Bus Stop.





Izu is a world famous diving area with over 30 diving points scattered throughout the region. Take in the interesting terrain produced by volcanic activity or partake in the wreck diving

★ Fruit Picking

Surrounded by mountains and blessed with vibrant nature, the Izu Peninsula is capable of producing fruits year-round including strawberries, mandarin oranges, blueberries, melons, grapes, and more. Go picking and enjoy the fruits of your labor.